Where is US Trade Policy Headed?

November 2018

Gordon Hanson, UC San Diego and NBER

Who said the following?

"Not only must we fight to end disastrous unfettered free trade agreements with China, Mexico, and other low wage countries, we must fight to fundamentally rewrite our trade agreements so that American products, not jobs, are our number one export."

"America is being absolutely devastated with bad trade deals."

Who said the following?

"Not only must we fight to end disastrous unfettered free trade agreements with China, Mexico, and other low wage countries, we must fight to fundamentally rewrite our trade agreements so that American products, not jobs, are our number one export."

Bernie Sanders

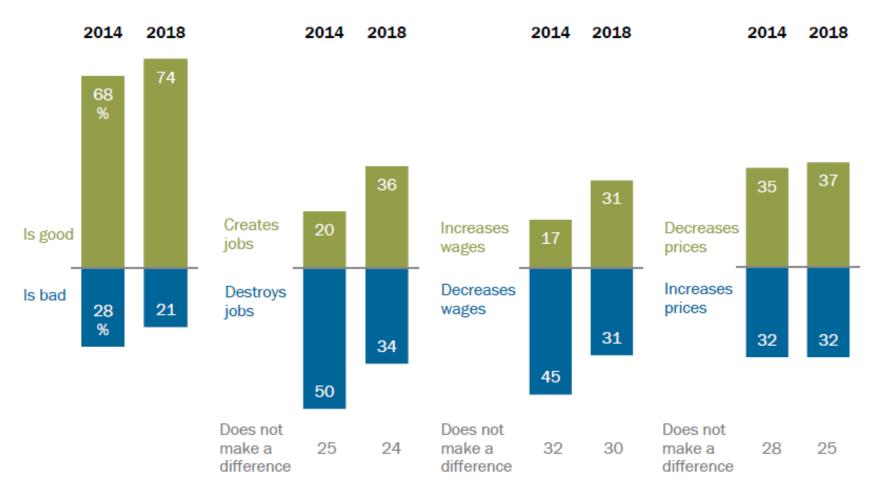
"America is being absolutely devastated with bad trade deals."

Donald Trump

Americans Are (Somewhat) Conflicted on Trade

Americans think trade is good for the U.S., but doubt its benefits

Trade with other countries ...



Source: Spring 2018 Global Attitudes Survey. Q25-Q28.

Where is US Trade Policy Headed?

US trade policy in historical perspective

• The three R's (Doug Irwin, *Clashing over Commerce*)

The changing politics of international trade

The upsides and downsides of globalization (Autor Dorn & Hanson)

Scenarios for the Future

Whither the WTO

Three R's of US Trade Policy

Revenue

Historically (but not today) tariffs were a key US revenue source

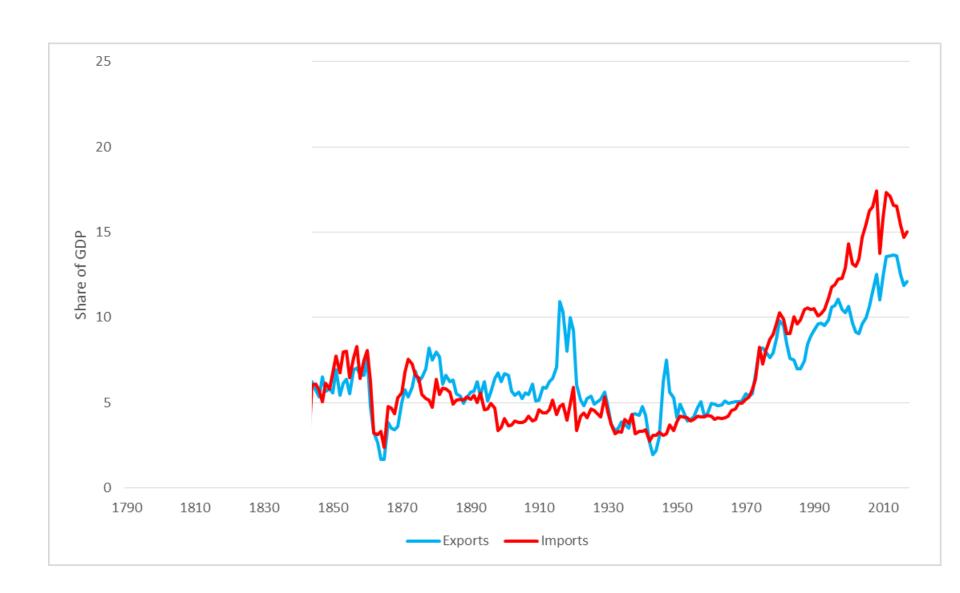
Restrictions

• Starting with Alexander Hamilton (*Report on the Subject of Manufactures, 1791*), tariffs were considered to be an essential form of industrial policy to promote domestic manufacturing

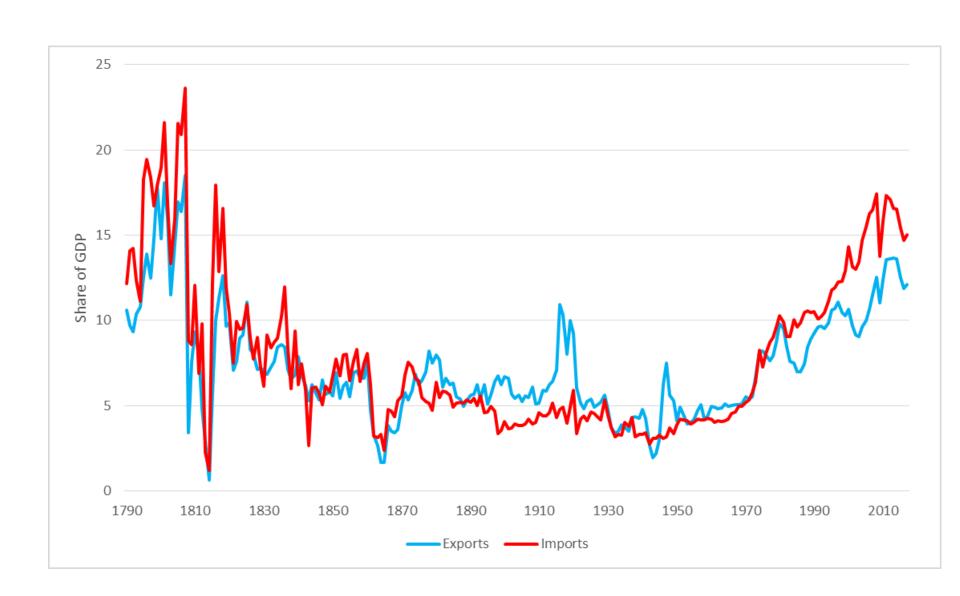
Reciprocity

• Lowering or raising tariffs has long been a tool of the US to seek desired changes in trade (or other) policies in other countries

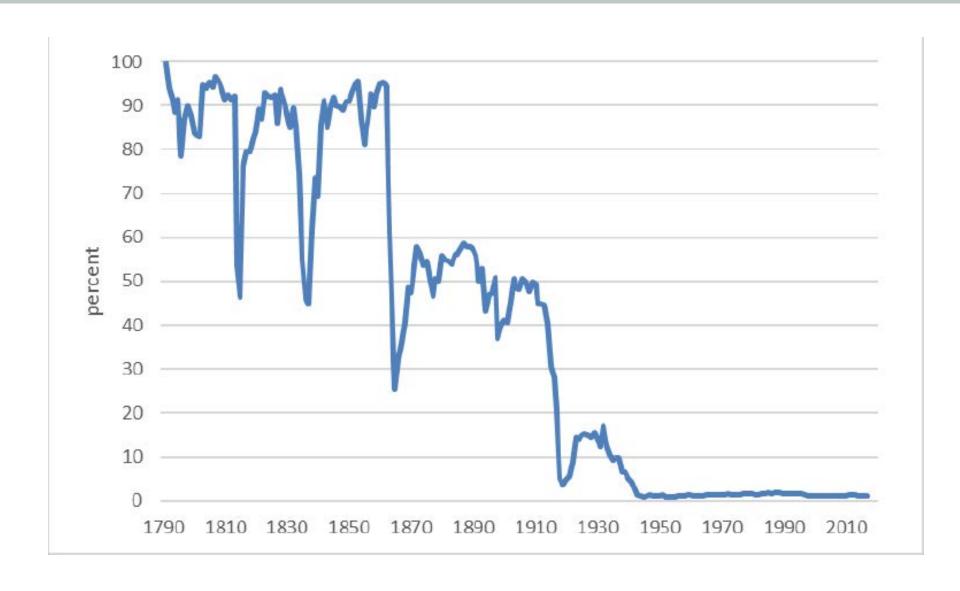
US Trade to GDP Ratio, 1790-2017



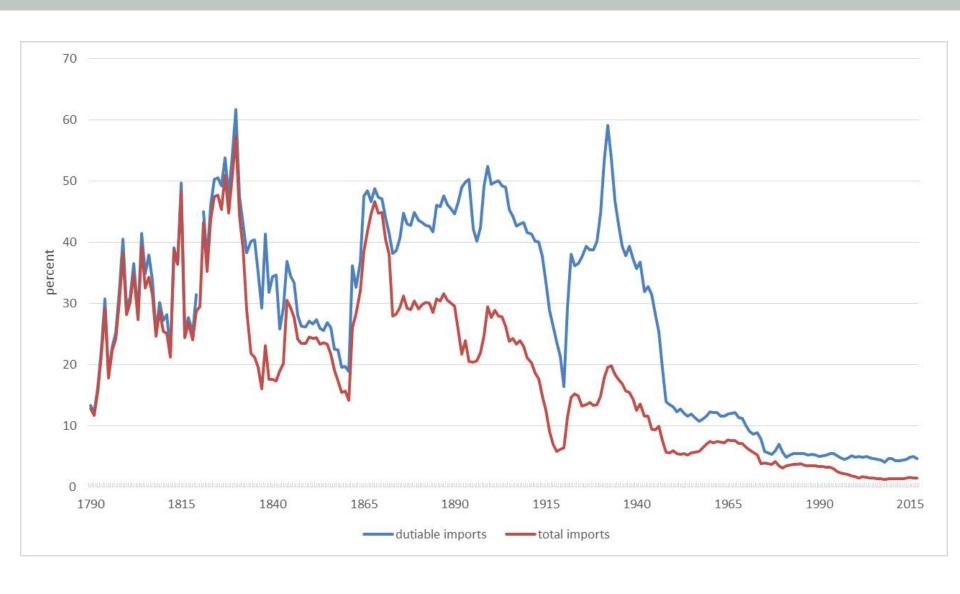
US Trade to GDP Ratio, 1790-2017



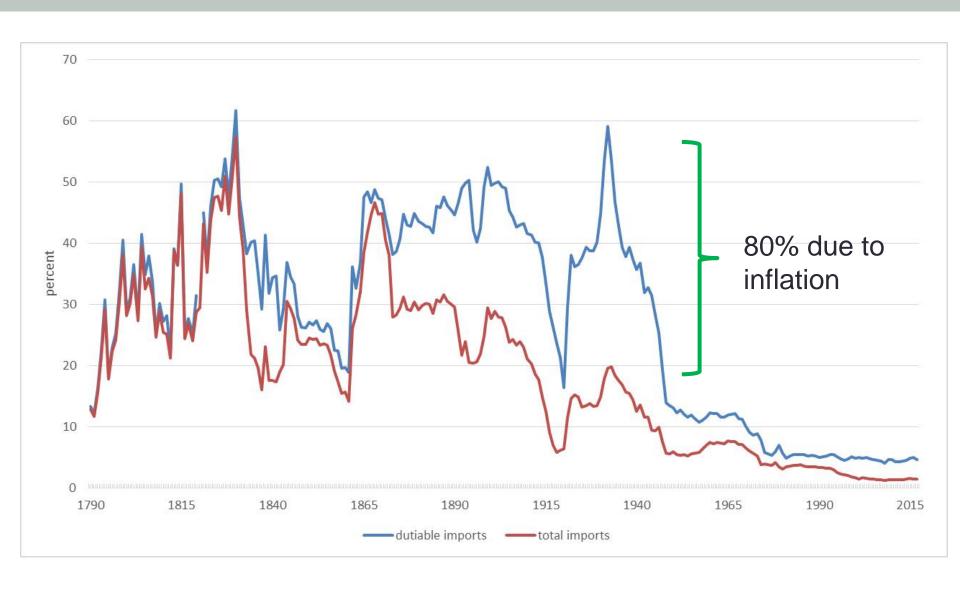
Share of US Federal Revenue from Customs, 1790-2017



Average US tariff on Imports, 1790-2017



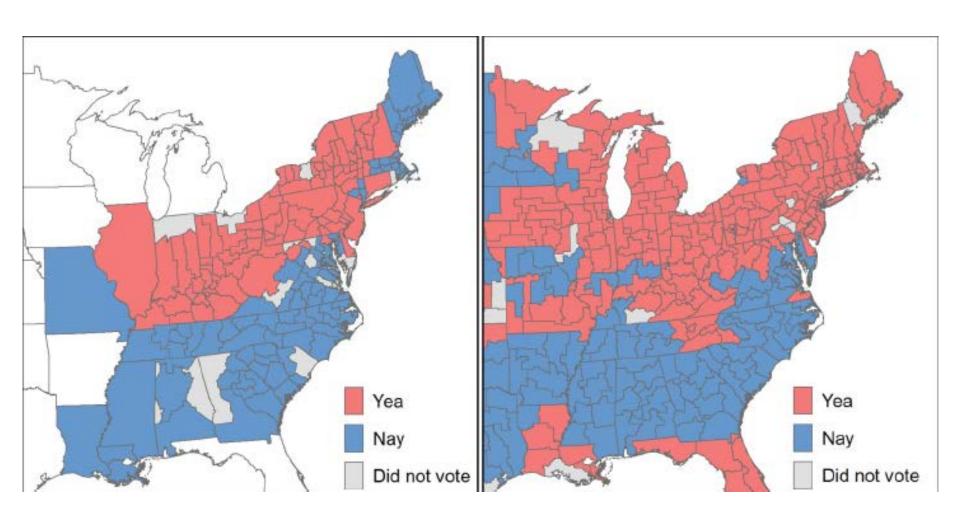
Average US tariff on Imports, 1790-2017



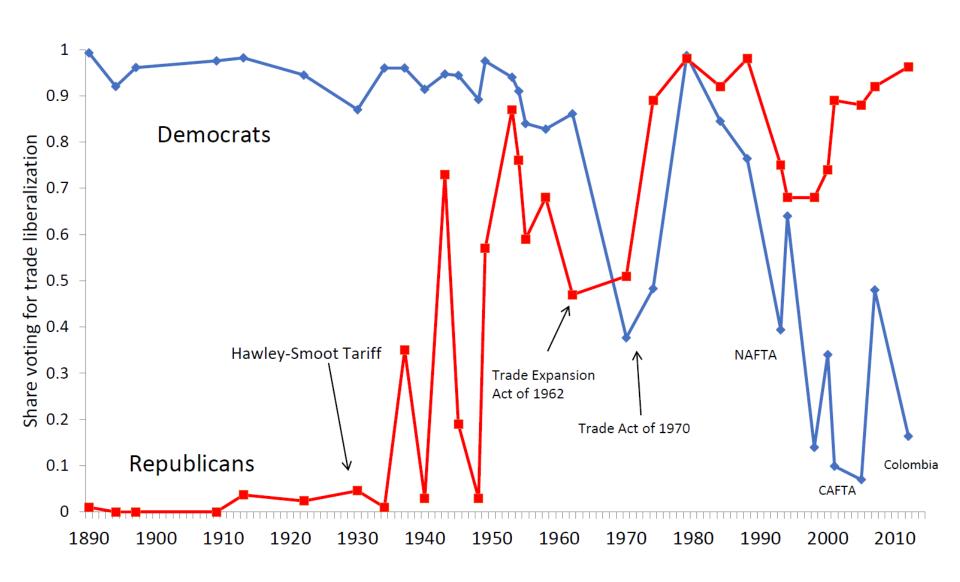
The Changing Politics of Trade Policy

- Since the writings of David Ricardo, economists have known that trade redistributes income
 - Firms and workers in export-oriented industries/regions gain more, firms and workers in import-competing industries/regions gain less
- Which regions, parties, and individuals support trade has changed as US trade patterns have changed
 - The US has transformed from an agricultural nation to a manufacturing powerhouse to a technology and services powerhouse

US House Vote on 1828 Tariff (L), Smoot Hawley Tariff of 1929 (R)



Partisan Switch in Support for Trade Agreements



Support for Trade: Varies by Age, Education, Income

U.S. college graduates are more likely to see trade as beneficial

% of U.S. adults who think trade with other countries ...

		Gender			Age				Education				Income*		
	TOTAL	Women	Men	Diff	18-29			Youngest- oldest gap	HS or	Some college		HS		Higher	Diff
	%	%	%		%	%	%		%	%	%		%	%	
ls good	74	70	79	+9	84	74	70	+14	70	74	81	+11	69	80	+11
Lowers prices	37	32	43	+11	41	39	35	+6	29	34	51	+22	28	47	+19
Creates jobs	36	31	41	+10	38	33	38	0	30	37	42	+12	31	41	+10
Increases wages	31	28	34	+6	35	27	31	+4	30	30	32	+2	29	31	+2

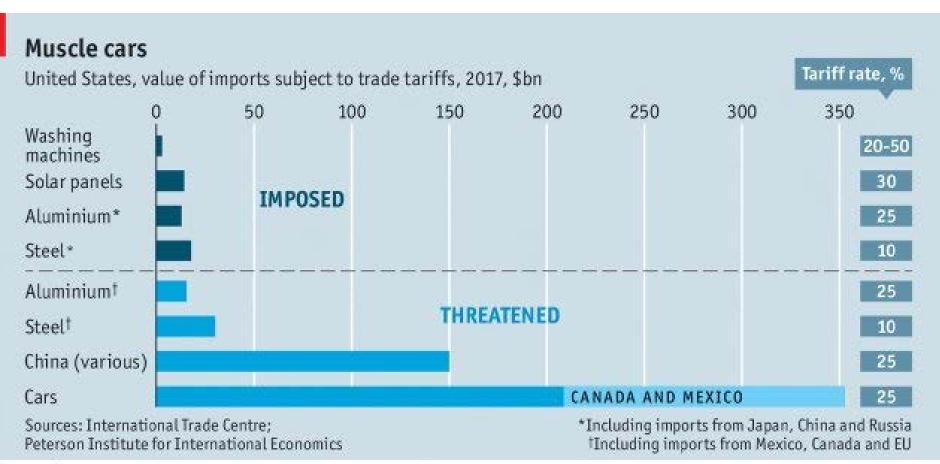
^{*}Respondents with a household income below the country median are considered lower income. Those with an income at or above the country median are considered higher income.

Note: Statistically significant differences in bold.

Source: Spring 2018 Global Attitudes Survey. Q25-Q28.

PEW RESEARCH CENTER

New US Tariffs: Threatened and Imposed

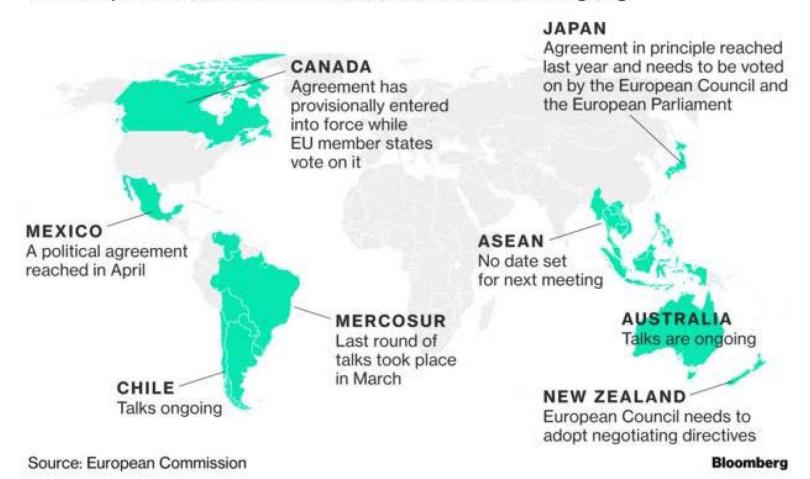


Economist.com

US and EU: Headed in Opposite Directions on Trade

EU Trade Talks

The European Union has more than a dozen discussions ongoing



Why has bashing trade become a winning political strategy in the US? (Autor Dorn & Hanson)

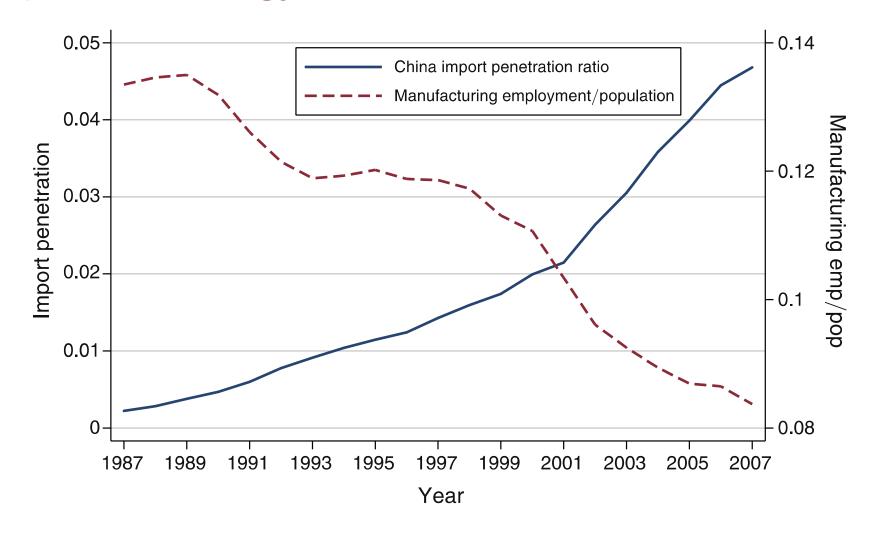
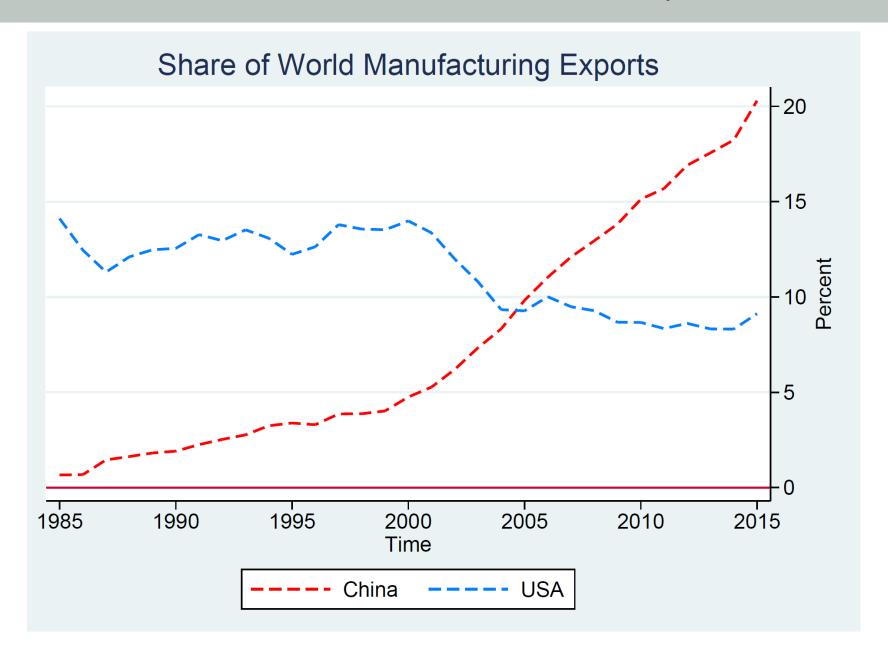
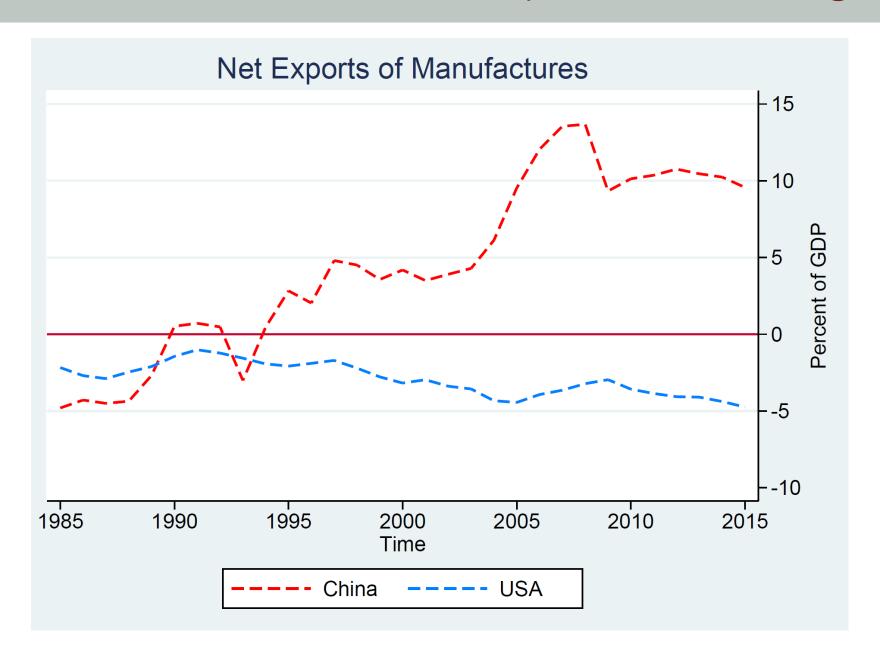


FIGURE 1. IMPORT PENETRATION RATIO FOR US IMPORTS FROM CHINA (*left scale*), AND SHARE OF US WORKING-AGE POPULATION EMPLOYED IN MANUFACTURING (*right scale*)

China Trade Shock 1: Scale and Speed



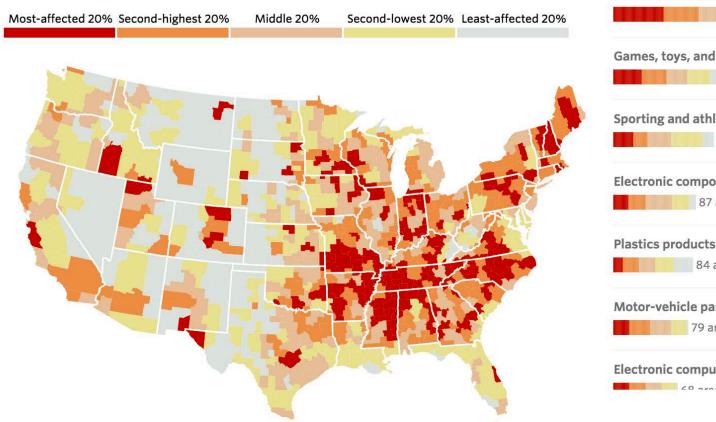
China Shock 2: Extreme Comparative Advantage



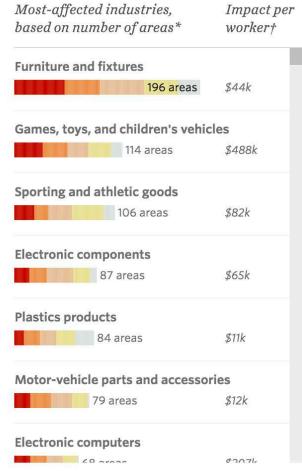
China Shock 3: Concentrated Regional Exposure

Most-affected areas of the U.S.

Colors show which areas were most affected by China's rise, based on the increase in Chinese imports per worker in each area from 1990 to 2007. Hovering over each area on the map will show a demographic breakdown of that area, below, and its most-affected industries, at right.



Most-affected industries



China Shock Consequences: Job Loss

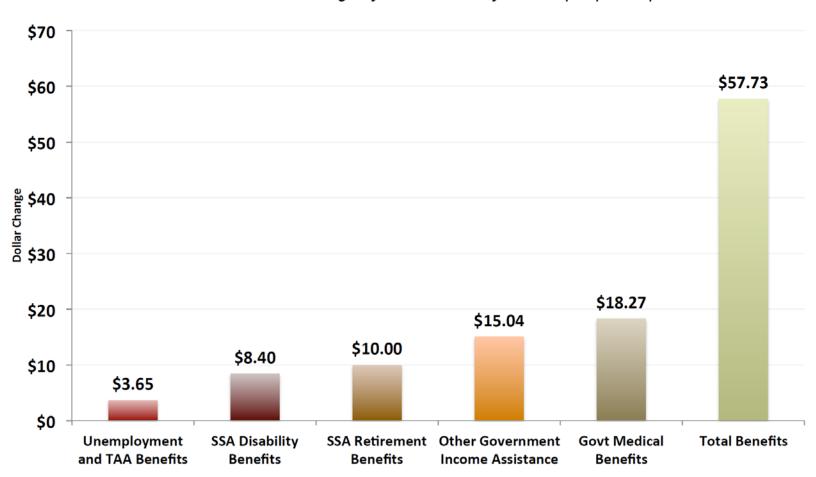
Changes in employment 1991-2007 in more-versus-less tradeexposed local labor markets (75th vs. 25th percentile)



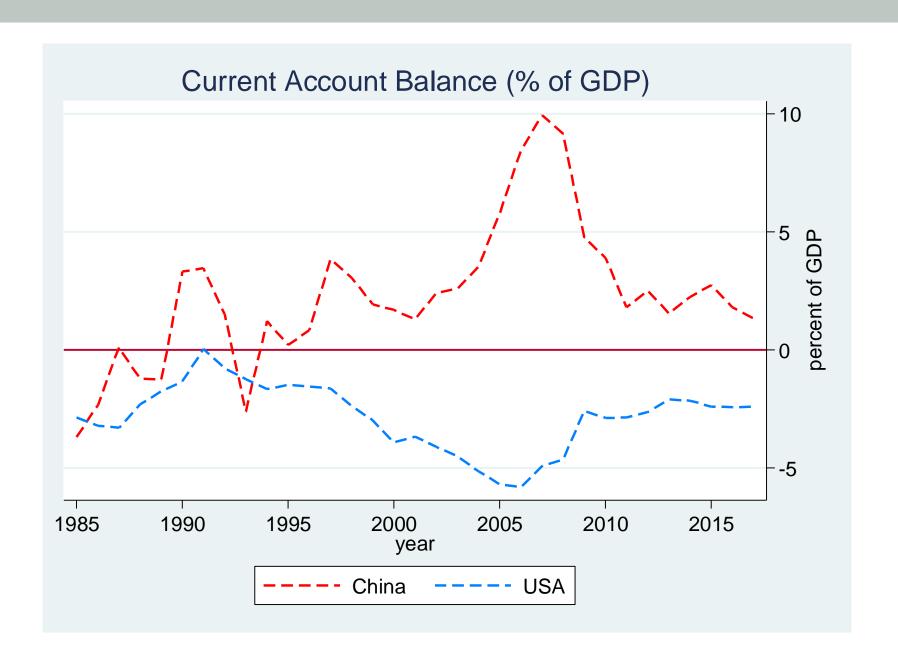
China Shock Consequences: Benefits Uptake

Changes in uptake of gov't benefits 1991-2007 in more-versus-less trade-exposed local labor markets (75th vs. 25th percentile)

Effect of an \$1000 Per Worker Increase in Imports from China during 1990-2007 on Dollar Change of Annual Transfer Receipts per Capita



About that Trade Deficit...



Future scenarios: Coming to a theatre near you

To Geneva, with Love

Revenge of the Column 2 Tariffs

Trading Places

To Geneva: GATT and the WTO

The General Agreement on Trade and Tariffs (GATT)

- A multilateral agreement to reduce trade barriers, negotiated over eight rounds from 1947 to 1994 (164 current member countries)
- Early GATT rounds reduced tariffs, while later rounds lowered nontariff barriers, expanded the industries covered, and created the World Trade Organization (WTO) to deal with trade disputes
- Agreements now cover intellectual property (TRIPS), service trade (GATS), technology products (ITA)—but little progress since 1996

To Geneva: GATT and the WTO

Reciprocity: Mutual reduction of trade barriers

• Countries agree to bind their tariffs, to convert quotas into tariffs and to refrain from export subsidies (on manuf. goods, some ag. and services)

Non-discrimination: most-favored nation tariffs for WTO members

Exceptions allowed for free trade areas, developing countries

National treatment of all products

Countries disallowed from giving special treatment to domestically produced goods

Dispute settlement procedures

WTO tribunals rule on disputes between countries, allow for retaliatory tariffs

Column 2 (Smoot-Hawley) Tariffs

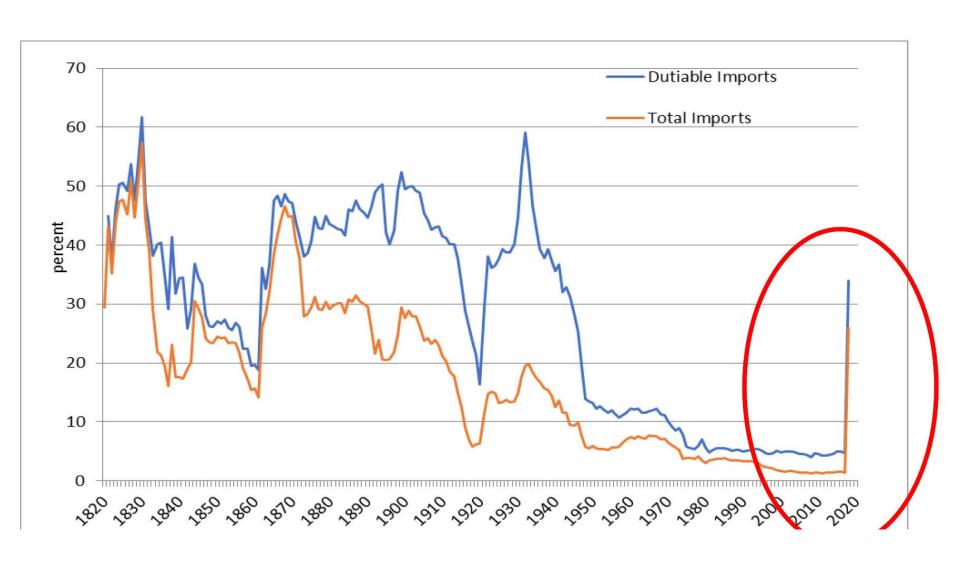
Harmonized Tariff Schedule of the United States (2018) Revision 11

Annotated for Statistical Reporting Purposes

XV 80-3

	Stat.		Unit		Rates of Duty	
Subheading	Suf-	Article Description	of Quantity	General	1 Special	2
8001	110	Unwrought tin:	Guarini	Oeneral	Special	—
8001.10.00	00	Tin, not alloyed	kg	Free		Free
8001.20.00	10	Tin alloys Containing, by weight, 5 percent or less of lead	kg	Free		Free
	50	Containing, by weight, more than 5 percent but not more than 25 percent of lead	kg Pb kg			
90	90	Containing, by weight, more than 25 percent of lead	kg Pb kg			
8002.00.00	00	Tin waste and scrap	kg	Free		Free
8003.00.00	00	Tin bars, rods, profiles and wire	kg	3%	Free (A, AU, BH, CA, CL, CO, D, E, IL, JO, KR, MA, MX, OM, P, PA, PE, SG)	45%
8007.00 8007.00.10		Other articles of tin: Articles not elsewhere specified or included of a type used for household, table or kitchen use; toilet and sanitary wares; all the foregoing not coated or plated with precious metal.		2.1%	Free (A, AU, BH, CA, CL, CO, D, E, IL, JO, KR, MA, MX, OM, P, PA,	40%
	10	Suitable for food or beverage service	No.		PE, SG)	
	50	Other	X			
8007.00.20	00	Tin plates, sheets and strip, of a thickness exceeding 0.2 mm	kg	2.4%	Free (A, AU, BH,	45%

What If the US Reverted to Column 2 Tariffs?



Trading Places

US may be in the midst of a major political realignment

- Whereas for over a century, the North supported barriers to trade and the South opposed them, their positions later flipped
- Support for globalization is now concentrated on the coasts and in large cities, while opposition is concentrated in Midwest, Southeast

Is economic nationalism the future of the GOP? Will Democrats become the party of globalization?

- Key constituencies appear to be fretting over their political allegiances (tech, Wall Street, unions, business elite)
- US Chamber of Commerce is a leading advocate for free trade and a stalwart of the GOP how will the Chamber align in the future?